The Eurasian roundabout: Trade flows into Russia via the Caucasus & Central Asia



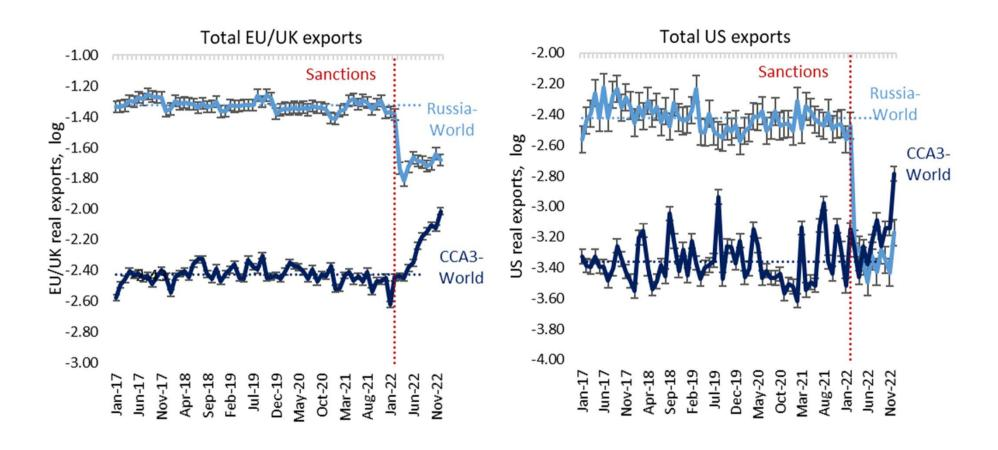
Maxim Chupilkin, Beata Javorcik and Alexander Plekhanov



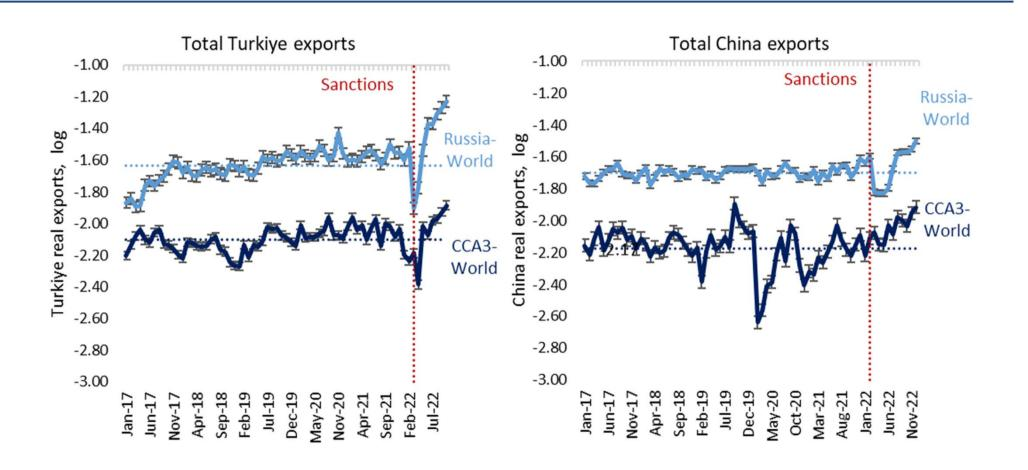
How well are exports sanctions on Russia working?

- Russia's war on Ukraine has led to substantial changes in international trade patterns
- Mostly driven by sanctions introduced by the West
- This paper
 - focuses on export sanctions
 - examines monthly bilateral trade data as reported by exporting countries
 - 5,369 product lines (HS classification)
 - Jan 2017 Dec 2022
 - finds evidence consistent with sanction evasion

Structural breaks in EU exports clearly emerge when log-differencing trade with exports to the ROW to account for Covid-related trends, etc



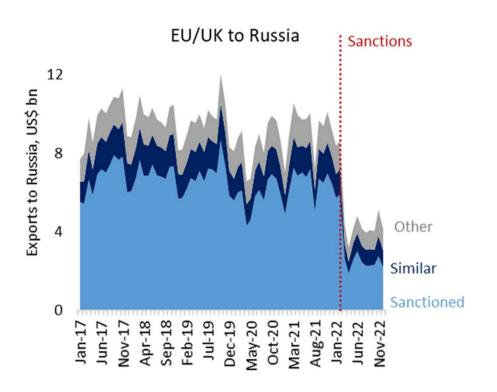
Similar breaks are visible in exports from Turkiye and China

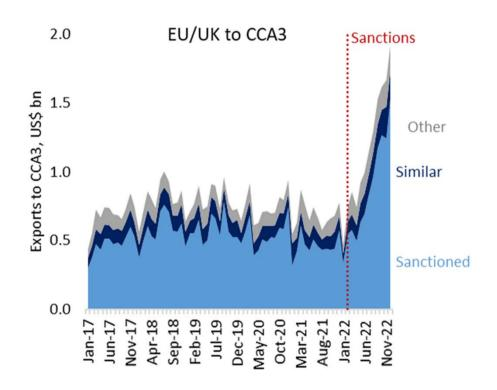


What about sanctions?

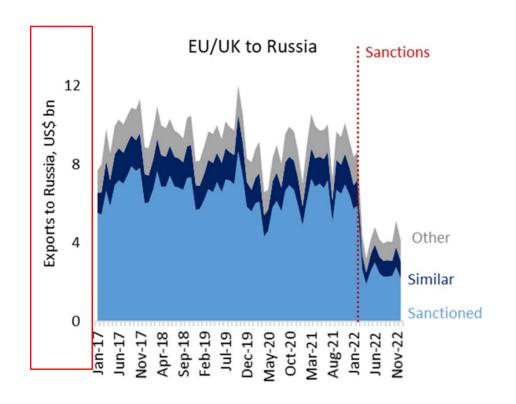
- From 23 February 2022, the EU introduced export sanctions in 10 waves
- Most were in place by 15 March 2022 (when luxury goods added)
 - Arms, advanced and dual-use technology (eg weapons HS 9301)
 - Quantum computing, advanced semiconductors (eg semi-conductor media 852352)
 - **Sensitive machinery**, goods seen to enhance Russia's industrial production capacity (eg engines, pumps, 8412, 8413)
 - **Transportation** (eg containers 860900; aircraft and parts 88)
 - Various chemicals (eg ammonia 281420)
 - Goods for use in the oil industry (eg steel pipes for oil pipelines, 730411)
 - Maritime navigation (eg navigation instruments 9014)
 - Luxury goods (eg ski suits 611220)

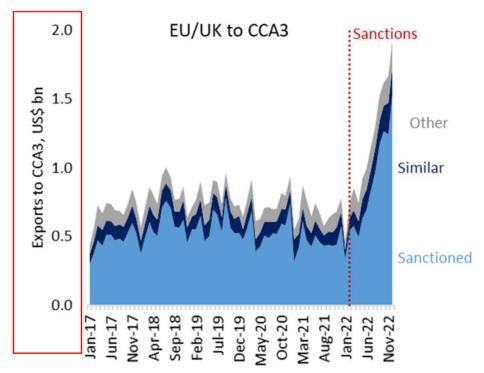
Changing composition of EU/UK exports



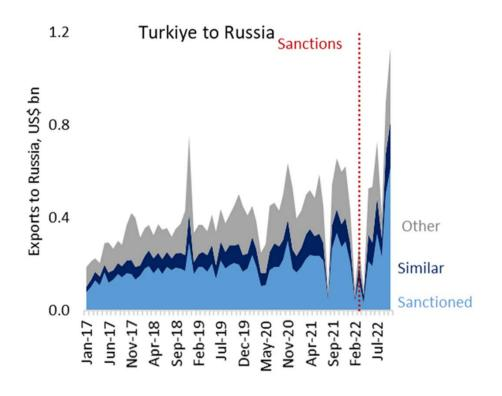


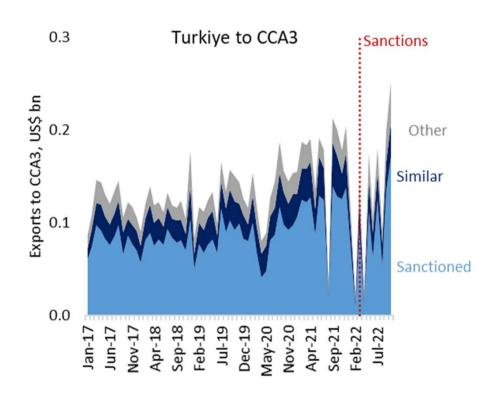
Increased exports to CCA3 account for a small fraction of the drop in direct trade



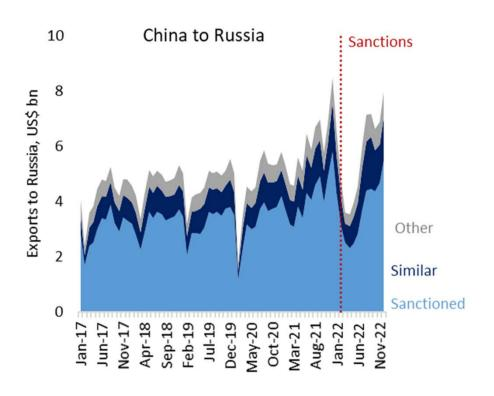


A sharp increase in direct exports from Turkiye to Russia and CCA3 from Jul'22





Less clear patterns for Chinese exports





How well are export sanctions working?

Examine monthly HS6 bilateral trade data as reported by exporting countries

- EU/UK (aggregate), US, Turkiye (UN Comtrade)
- China (China Customs Administration)

Importers:

- Russia
- CCA3: Armenia, Kazakhstan, Kyrgyz Republic
- Georgia
- Rest of the world (combined)
- In some specifications looking separately at Azerbaijan, Mongolia, Turkiye (land / sea borders not directly affected by the conflict)
- 5,369 product codes
- Jan 2017 Dec 2022

Meet the neighbours: Membership of the Eurasian Economic (Customs) Union and Georgia's position as land corridor Armenia - Russia

	EEU customs union member	Land border EEU	Land border Russia	Not subject to sanctions
Belarus	Х	Х	Х	
Kazakhstan	X	Х	Х	X
Kyrgyz R	Х	Χ		X
Armenia	X			X
Georgia		X	X	Χ
Azerbaijan		X	Χ	Х
Mongolia		Χ	X	Χ
Tajikistan		Χ		X
Uzbekistan		Χ		Χ

Source: Authors. EEU = Eurasian Economic Union.

Identifying goods sanctioned by the EU (EU Council Regulation 833/2014,

Translated sanctions into (fully or partially) covered HS6 product codes

- Specific HS8 only covered (eg champagne is sparkling wines)
- "Luxury" goods above certain unit value (eg €300 for clothing)
- Various exemptions on humanitarian / environmental grounds or goods that Russia needs to export oil and gas to Europe
- Wind-down clauses: trade based on pre-existing contracts
- Variable coded as constant from March 2022 onwards, time-varying in robustness checks

Example

HS2

22 Beverages, spirits and vinegar

HS4

2204 Wine of fresh grapes including fortified wines

HS₆

220410 Sparkling wines 220421 Still wines, <2I

220430 Grape must

HS8

22041011 Champagne

22041015 Prosecco

Identifying goods sanctioned by the EU (EU Council Regulation 833/2014)

Translated sanctions into (fully or partially) covered HS6 product codes

- Specific HS8 only covered (eg champagne is sparkling wines)
- "Luxury" goods above certain unit value (eg €300 for clothing)
- Various exemptions on humanitarian / environmental grounds or goods that Russia needs to export oil and gas to Europe
- Wind-down clauses: trade based on pre-existing contracts
- Variable coded as constant from March 2022 onwards, time-varying in robustness checks

Also look at "similar" goods, not sanctioned but within same HS4

- Inaccurate declaration used to evade tariffs (Javorcik and Narciso, 2008, 2017)
- Example: x-ray for dentistry/ medical (902213) vs non-medical (902219)

Identifying goods sanctioned by the EU (EU Council Regulation 833/2014)

Translated sanctions into (fully or partially) covered HS6 product codes

- Specific HS8 only covered (eg champagne is sparkling wines)
- "Luxury" goods above certain unit value (eg €300 for clothing)
- Various exemptions on humanitarian / environmental grounds or goods that Russia needs to export oil and gas to Europe
- Wind-down clauses: trade based on pre-existing contracts
- Variable coded as constant from March 2022 onwards, time-varying in robustness checks

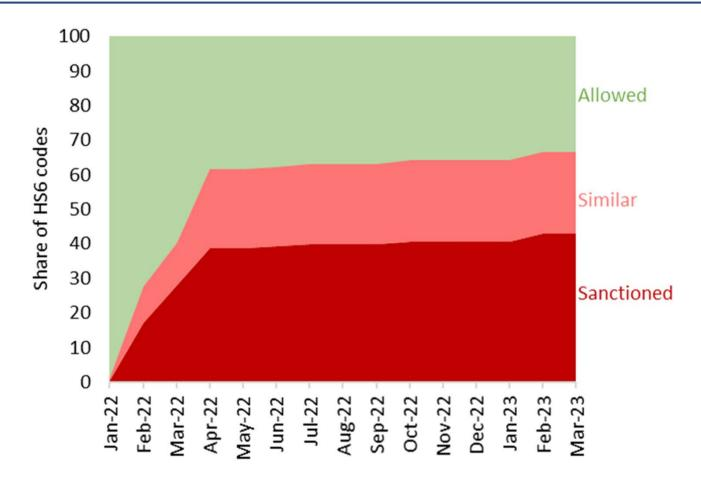
Also look at "similar" goods, not sanctioned but within same HS4

- Inaccurate declaration used to evade tariffs (Javorcik and Narciso, 2008, 2017)
- Example: x-ray for dentistry/ medical (902213) vs non-medical (902219)

Category	N HS6 lines	% HS6 lines
Sanctioned goods	1843	34.3
Similar, not sanctioned	2182	40.6
Other goods	1344	25.0

Note: Breakdown as of December 2022.

Also distinguish between types of sanctions (luxury goods, dual-use technology, limiting industrial capacity)



Empirical specification

 $Log(Export)_{tpi} = \beta_1 Sanct_{pt} x \ Rus_i + \beta_2 Sanct_{pt} x \ CCA3_i + \beta_3 Sanct_{pt} x \ Geo_i + \alpha_{it} + \alpha_{pt} + \alpha_{pi} + \epsilon_{tpi}$

Exports of product p to country i in month t

Focus on one exporter at a time

Sanction indicator is a product-specific and time varying (set to 1 from the month following the date of the sanctions package, 0 otherwise)

Comparison between

- Sanctioned vs non-sanctioned goods (time-varying treatment)
- Exports to Russia (CCA3, Georgia) vs to the rest of the world

Fixed effects:

- Importer X Month = accounts for fluctuations in the aggregate demand in the importing country
- HS6 X Month = accounts for seasonality, any production issues on the exporter side
- Importer X HS6 = accounts for structure of production and demand in importing economy

Dependent variable accommodates intensive and extensive margins

Intensive margin: trade in already traded products

$$Log(Export)_{tpi} = \beta_1 Sanct_{pt} x \ Rus_i + \beta_2 Sanct_{pt} x \ CCA3_i + \beta_3 Sanct_{pt} x \ Geo_i + \alpha_{it} + \alpha_{pt} + \alpha_{pi} + \epsilon_{tpi}$$

Extensive margin: LPM for probability of trade taking place in a given month,

$$P(Export_{tpi} > 0) = \beta_1 Sanct_{pt} x \ Rus_i + \beta_2 Sanct_{pt} x \ CCA3_i + \beta_3 Sanct_{pt} x \ Geo_i + \alpha_{pt} + \alpha_{pt} + \alpha_{pi} + \epsilon_{tpi}$$

Combining intensive + extensive margins: Inverse hyperbolic sine transformation of trade

$$Log(Export + \sqrt{Export^2 + 1})_{tpi} = \beta_1 Sanct_{pt} x Rus_i + \beta_2 Sanct_{pt} x CCA3_i + \beta_3 Sanct_{pt} x Geo_i + \alpha_{pt} + \alpha_{p$$

EU/UK exports: 81% greater drop in exports of sanctioned goods to Russia

	(1)	(2)	(3)	(4)	(5)	(6)
	EU/UK	EU/UK	EU/UK	US	US	US
VARIABLES	log	non-zero	hyperbolic	log	non-zero	hyperbolic
Sanctioned x Russia	-0.806***	-0.139***	-2.282***	-0.614***	-0.0804***	-1.164***
	(0.0404)	(0.00720)	(0.0832)	(0.0892)	(0.00922)	(0.114)
Sanctioned x CCA3	0.265***	0.0222***	0.470***	0.109*	0.00975*	0.143**
	(0.0326)	(0.00411)	(0.0439)	(0.0601)	(0.00589)	(0.0661)
Sanctioned x Georgia	-0.00958	0.00342	0.0620	-0.0166	-0.00882	-0.0705
	(0.0288)	(0.00463)	(0.0445)	(0.0951)	(0.00649)	(0.0733)
Observations	1,640,415	2,798,784	2,798,784	346,039	1,355,256	1,355,256
R-squared	0.908	0.730	0.864	0.955	0.774	0.872
Month x Partner FE	YES	YES	YES	YES	YES	YES
Month x HS6 FE	YES	YES	YES	YES	YES	YES
HS6 x Partner FE	YES	YES	YES	YES	YES	YES

Standard errors clustered on HS6 in parentheses

^{***} p<0.01, ** p<0.05, * p<0.1

EU/UK exports: 27% increase in exports of sanctioned goods to CCA3

	(1)	(2)	(3)	(4)	(5)	(6)
	EU/UK	EU/UK	EU/UK	US	US	US
VARIABLES	log	non-zero	hyperbolic	log	non-zero	hyperbolic
Sanctioned x Russia	-0.806***	-0.139***	-2.282***	-0.614***	-0.0804***	-1.164***
	(0.0404)	(0.00720)	(0.0832)	(0.0892)	(0.00922)	(0.114)
Sanctioned x CCA3	0.265***	0.0222***	0.470***	0.109*	0.00975*	0.143**
	(0.0326)	(0.00411)	(0.0439)	(0.0601)	(0.00589)	(0.0661)
Sanctioned x Georgia	-0.00958	0.00342	0.0620	-0.0166	-0.00882	-0.0705
	(0.0288)	(0.00463)	(0.0445)	(0.0951)	(0.00649)	(0.0733)
Observations	1,640,415	2,798,784	2,798,784	346,039	1,355,256	1,355,256
R-squared	0.908	0.730	0.864	0.955	0.774	0.872
Month x Partner FE	YES	YES	YES	YES	YES	YES
Month x HS6 FE	YES	YES	YES	YES	YES	YES
HS6 x Partner FE	YES	YES	YES	YES	YES	YES

Standard errors clustered on HS6 in parentheses

^{***} p<0.01, ** p<0.05, * p<0.1

Similar patterns for US exports

	(1)	(2)	(3)	(4)	(5)	(6)
	EU/UK	EU/UK	EU/UK	US	US	US
VARIABLES	log	non-zero	hyperbolic	log	non-zero	hyperbolic
Sanctioned x Russia	-0.806***	-0.139***	-2.282***	-0.614***	-0.0804***	-1.164***
	(0.0404)	(0.00720)	(0.0832)	(0.0892)	(0.00922)	(0.114)
Sanctioned x CCA3	0.265***	0.0222***	0.470***	0.109*	0.00975*	0.143**
	(0.0326)	(0.00411)	(0.0439)	(0.0601)	(0.00589)	(0.0661)
Sanctioned x Georgia	-0.00958	0.00342	0.0620	-0.0166	-0.00882	-0.0705
	(0.0288)	(0.00463)	(0.0445)	(0.0951)	(0.00649)	(0.0733)
Observations	1,640,415	2,798,784	2,798,784	346,039	1,355,256	1,355,256
R-squared	0.908	0.730	0.864	0.955	0.774	0.872
Month x Partner FE	YES	YES	YES	YES	YES	YES
Month x HS6 FE	YES	YES	YES	YES	YES	YES
HS6 x Partner FE	YES	YES	YES	YES	YES	YES

Standard errors clustered on HS6 in parentheses

^{***} p<0.01, ** p<0.05, * p<0.1

EU/UK exports: 9% increase in exports of similar goods to CCA3

	(1)	(2)	(3)	(4)	(5)	(6)
	EU/UK	EU/UK	EU/UK	US	US	US
	Log trade	Non-zero	Hyperbolic	Log trade	Non-zero	Hyperbolic
VARIABLES		trade	trade		trade	trade
.,						
Sanctioned x Russia	-0.844***	-0.146***	-2.402***	-0.536***	-0.0950***	-1.309***
	(0.0438)	(0.00769)	(0.0887)	(0.103)	(0.0101)	(0.125)
Similar x Russia	-0.0879**	-0.0174**	-0.282***	0.187*	-0.0309***	-0.310**
	(0.0436)	(0.00755)	(0.0829)	(0.108)	(0.0113)	(0.137)
Sanctioned x CCA3	0.303***	0.0301***	0.556***	0.0520	0.0123*	0.156**
	(0.0356)	(0.00460)	(0.0482)	(0.0842)	(0.00679)	(0.0767)
Similar x CCA3	0.0864**	0.0183***	0.198***	-0.113	0.00536	0.0261
	(0.0420)	(0.00527)	(0.0541)	(0.0882)	(0.00771)	(0.0849)
Sanctioned x Georgia	-0.0416	-0.000261	0.0167	-0.124	-0.0143*	-0.144*
	(0.0323)	(0.00518)	(0.0489)	(0.107)	(0.00747)	(0.0845)
Similar x Georgia	-0.0801**	-0.00924	-0.113**	-0.278*	-0.0120	-0.161*
	(0.0400)	(0.00602)	(0.0575)	(0.142)	(0.00842)	(0.0931)
Observations	1 640 415	2 700 704	2 700 704	246.020	1 255 256	1 255 256
Observations	1,640,415	2,798,784	2,798,784	346,039	1,355,256	1,355,256
R-squared	0.908	0.730	0.864	0.955	0.774	0.872
Month x Partner FE	YES	YES	YES	YES	YES	YES
Month x HS6 FE	YES	YES	YES	YES	YES	YES
HS6 x Partner FE	YES	YES	YES	YES	YES	YES

Standard errors clustered on HS6 in parentheses

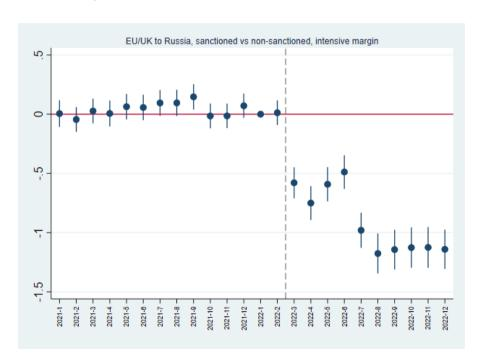
Standard errors are clustered at the HS6 level. *, **, *** denote statistical significance at the 10%, 5% and 1% levels. Importer economies comprise Arm, Aze, Geo, Kaz, Kyr., Mongolia, Rus, Turkiye and the rest of the world (aggregated). Sanctioned refers to HS6 product lines where EU sanctions apply at least partially. Similar goods are not sanctioned but within the same HS4 as sanctioned.

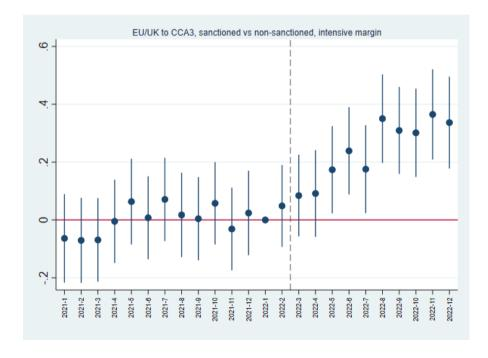
^{***} p<0.01, ** p<0.05, * p<0.1

Event study: EU/UK exports of sanctioned vs non-sanctioned goods (base = Jan'22; data since Jan 2020)

EU/UK exports to Russia: sanctioned vs non-sanctioned

EU/UK exports to CCA3: sanctioned vs non-sanctioned





CCA3 exports to Russia increase by 55-75% in sanctioned goods and 50% in similar goods

	(1)	(2)	(3)	(4)	(5)	(6)
VARIABLES	Log trade	Non-zero trade	Hyperbolic trade	Log trade	Non-zero trade	Hyperbolic trade
Sanctioned x Russia	0.546***	0.0426***	0.573***	0.741***	0.0673***	0.826***
	(0.0801)	(0.00642)	(0.0667)	(0.0862)	(0.00706)	(0.0733)
Similar x Russia				0.503***	0.0625***	0.642***
				(0.108)	(0.00837)	(0.0842)
Observations	165,172	1,161,174	1,161,174	165,172	1,161,174	1,161,174
R-squared	0.864	0.766	0.813	0.864	0.766	0.814
Month x Partner x Reporter FE	YES	YES	YES	YES	YES	YES
Month x HS6 x Reporter FE	YES	YES	YES	YES	YES	YES
HS6 x Partner x Reporter FE	YES	YES	YES	YES	YES	YES

^{***} p<0.01, ** p<0.05, * p<0.1

Distinguishing between types of sanctioned goods: Drop in direct exports in all categories

EU	EU	EU	US	US	US
log	non-zero	hyperbolic	log	non-zero	hyperbolic
-0.626***	-0.00138	-0.632***	-0.257	-0.0349**	-0.490**
(0.0608)	(0.0102)	(0.112)	(0.203)	(0.0152)	(0.194)
-1.532***	-0.402***	-5.515***	-0.455*	-0.0749***	-0.961***
(0.0963)	(0.0111)	(0.126)	(0.252)	(0.0181)	(0.223)
-0.139	-0.0753	-1.080	-1.355***	-0.0667	-1.448
(0.260)	(0.0599)	(0.747)	(0.461)	(0.0765)	(0.905)
-0.745***	-0.0983***	-1.777***	-0.693***	-0.103***	-1.551***
(0.0518)	(0.00926)	(0.107)	(0.0959)	(0.0113)	(0.139)
0.0930**	0.00480	0.293***	0.257**	-0.00296	0.0122
(0.0449)	(0.00630)	(0.0698)	(0.124)	(0.00927)	(0.107)
0.406***	0.0272***	0.468***	-0.0441	0.00811	0.0868
(0.0648)	(0.00739)	(0.0793)	(0.0936)	(0.0103)	(0.115)
-0.119	-0.0370	-0.112	0.259*	-0.108***	-0.929**
(0.293)	(0.0228)	(0.297)	(0.149)	(0.0328)	(0.438)
0.364***	0.0307***	0.569***	0.0908	0.0188***	0.235***
(0.0391)	(0.00495)	(0.0529)	(0.0636)	(0.00706)	(0.0792)
1 640 415	2 708 794	2 702 794	346 030	1 255 256	1 255 256
		- 100 ST	1001 (1000)		1,355,256 0.872
	log -0.626*** (0.0608) -1.532*** (0.0963) -0.139 (0.260) -0.745*** (0.0518) 0.0930** (0.0449) 0.406*** (0.0648) -0.119 (0.293) 0.364***	log non-zero -0.626*** -0.00138 (0.0608) (0.0102) -1.532*** -0.402*** (0.0963) (0.0111) -0.139 -0.0753 (0.260) (0.0599) -0.745*** -0.0983*** (0.0518) (0.00926) 0.0930** (0.00480 (0.0449) (0.00630) 0.406*** (0.00739) -0.119 -0.0370 (0.293) (0.0228) 0.364*** (0.00739) (0.0391) (0.00495)	log non-zero hyperbolic -0.626*** -0.00138 -0.632*** (0.0608) (0.0102) (0.112) -1.532*** -0.402*** -5.515*** (0.0963) (0.0111) (0.126) -0.139 -0.0753 -1.080 (0.260) (0.0599) (0.747) -0.745*** -0.0983*** -1.777*** (0.0518) (0.00926) (0.107) 0.0930** 0.00480 0.293*** (0.0449) (0.00630) (0.0698) 0.406*** 0.0272*** 0.468*** (0.0648) (0.00739) (0.0793) -0.119 -0.0370 -0.112 (0.293) (0.0228) (0.297) 0.364*** 0.0307*** 0.569*** (0.0391) (0.00495) (0.0529)	log non-zero hyperbolic log -0.626*** -0.00138 -0.632*** -0.257 (0.0608) (0.0102) (0.112) (0.203) -1.532*** -0.402*** -5.515*** -0.455* (0.0963) (0.0111) (0.126) (0.252) -0.139 -0.0753 -1.080 -1.355*** (0.260) (0.0599) (0.747) (0.461) -0.745*** -0.0983*** -1.777*** -0.693*** (0.0518) (0.00926) (0.107) (0.0959) 0.0930** 0.00480 0.293*** 0.257** (0.0449) (0.00630) (0.0698) (0.124) 0.406*** 0.0272*** 0.468*** -0.0441 (0.0648) (0.00739) (0.0793) (0.0936) -0.119 -0.0370 -0.112 0.259* (0.293) (0.0228) (0.297) (0.149) 0.364*** 0.0307*** 0.569*** 0.0908 (0.0391) (0.00495) (0.0529)	log non-zero hyperbolic log non-zero -0.626*** -0.00138 -0.632*** -0.257 -0.0349** (0.0608) (0.0102) (0.112) (0.203) (0.0152) -1.532*** -0.402*** -5.515*** -0.455* -0.0749*** (0.0963) (0.0111) (0.126) (0.252) (0.0181) -0.139 -0.0753 -1.080 -1.355**** -0.0667 (0.260) (0.0599) (0.747) (0.461) (0.0765) -0.745*** -0.0983*** -1.777*** -0.693*** -0.103*** (0.0518) (0.00926) (0.107) (0.0959) (0.0113) 0.0930** 0.00480 0.293*** 0.257** -0.00296 (0.0449) (0.00630) (0.0698) (0.124) (0.00927) 0.466*** 0.0272*** 0.468*** -0.0441 0.00811 (0.0648) (0.00739) (0.0793) (0.0936) (0.0103) -0.119 -0.0370 -0.112 0.259* <t< td=""></t<>

Standard errors are clustered at the HS6 level. *, **, *** denote statistical significance at the 10%, 5% and 1% levels. Importer economies comprise Arm, Aze, Geo, Kaz, Kyr., Mongolia, Rus, Turkiye and the rest of the world (aggregated). Sanctioned refers to HS6 where EU sanctions apply at least partially. Sanction groupings are exhaustive and mutually exclusive.

Distinguishing between types of sanctioned goods: Increase in intermediated trade in some categories

	EU	EU	EU	US	US	US
VARIABLES	log	non-zero	hyperbolic		non-zero	hyperbolic
VARIABLES	108	11011-2610	пурегропс	log	11011-2610	пурегропс
Luxury goods x Russia	-0.626***	-0.00138	-0.632***	-0.257	-0.0349**	-0.490**
	(0.0608)	(0.0102)	(0.112)	(0.203)	(0.0152)	(0.194)
Industrial/transport capacity x Russia	-1.532***	-0.402***	-5.515***	-0.455*	-0.0749***	-0.961***
	(0.0963)	(0.0111)	(0.126)	(0.252)	(0.0181)	(0.223)
Oil and gas x Russia	-0.139	-0.0753	-1.080	-1.355***	-0.0667	-1.448
	(0.260)	(0.0599)	(0.747)	(0.461)	(0.0765)	(0.905)
Dual-use and military technology x Russia	-0.745***	-0.0983***	-1.777***	-0.693***	-0.103***	-1.551***
	(0.0518)	(0.00926)	(0.107)	(0.0959)	(0.0113)	(0.139)
Luxury goods x CCA3	0.0930**	0.00480	0.293***	0.257**	-0.00296	0.0122
	(0.0449)	(0.00630)	(0.0698)	(0.124)	(0.00927)	(0.107)
Industrial/transport capacity x CCA3	0.406***	0.0272***	0.468***	-0.0441	0.00811	0.0868
	(0.0648)	(0.00739)	(0.0793)	(0.0936)	(0.0103)	(0.115)
Oil and gas x CCA3	-0.119	-0.0370	-0.112	0.259*	-0.108***	-0.929**
	(0.293)	(0.0228)	(0.297)	(0.149)	(0.0328)	(0.438)
Dual-use and military technology x CCA3	0.364***	0.0307***	0.569***	0.0908	0.0188***	0.235***
	(0.0391)	(0.00495)	(0.0529)	(0.0636)	(0.00706)	(0.0792)
Observations	1,640,415	2,798,784	2,798,784	346,039	1,355,256	1,355,256
R-squared	0.908	0.731	0.864	0.955	0.774	0.872

CCA3 exports to Russia of industrial capacity goods and dual-use technology up by extra 90% relative to exports of non-sanctioned goods

	(1)	(2)	(3)
VARIABLES	Log	Non-zero	Hyperbolic
			, ·
Luxury goods x Russia	-0.0180	-0.00486	0.0504
	(0.0979)	(0.00900)	(0.0920)
Industrial/transport capacity x Russia	0.891***	0.0711***	0.875***
	(0.167)	(0.0122)	(0.129)
Oil and gas x Russia	-1.228	0.0877	0.540
	(0.806)	(0.0891)	(1.080)
Dual-use and military technology x Russia	0.873***	0.0649***	0.827***
	(0.103)	(0.00813)	(0.0855)
Observations	165,172	1,161,174	1,161,174
R-squared	0.864	0.766	0.814
Month x Partner x Reporter FE	YES	YES	YES
Month x HS6 x Reporter FE	YES	YES	YES
HS6 x Partner x Reporter FE	YES	YES	YES

^{***} p<0.01, ** p<0.05, * p<0.1

Exit of Western exporters created opportunities for China

	(7)	(8)	(9)	(10)	(11)	(12)
	China	China	China	Turkiye	Turkiye	Turkiye
VARIABLES	log	non-zero	hyperbolic	log	non-zero	hyperbolic
Sanctioned x Russia	0.161***	0.0286***	0.420***	0.0895	-0.00165	0.0726
	(0.0326)	(0.00585)	(0.0689)	(0.0572)	(0.00739)	(0.0784)
Sanctioned x CCA3	0.137***	0.0202***	0.250***	0.214***	-0.0191***	-0.130**
	(0.0334)	(0.00432)	(0.0518)	(0.0474)	(0.00519)	(0.0528)
Sanctioned x Georgia	0.0723*	0.0183***	0.207***	-0.00660	0.000107	0.0468
	(0.0422)	(0.00568)	(0.0635)	(0.0405)	(0.00583)	(0.0580)
Observations	1,121,393	2,239,704	2,239,704	698,558	1,785,325	1,785,325
R-squared	0.894	0.704	0.834	0.881	0.690	0.795
Month x Partner FE	YES	YES	YES	YES	YES	YES
Month x HS6 FE	YES	YES	YES	YES	YES	YES
HS6 x Partner FE	YES	YES	YES	YES	YES	YES

Standard errors clustered on HS6 in parentheses

^{***} p<0.01, ** p<0.05, * p<0.1

China's exports of industrial capacity and dual-use sanctioned goods to Russia have increased by extra 25-50% relative to other goods

	China	China	China	Turkey	Turkey	Turkey
VARIABLES	log	non-zero	hyperbolic	log	non-zero	hyperbolic
Luxury goods x Russia	-0.218***	-0.0117	-0.298***	-0.475***	-0.0563***	-0.654***
	(0.0462)	(0.00880)	(0.0967)	(0.0679)	(0.0108)	(0.110)
Industrial/transport capacity x Russia	0.492***	0.0893***	1.195***	0.574***	0.0363***	0.540***
	(0.0683)	(0.0116)	(0.134)	(0.126)	(0.0136)	(0.152)
Oil and gas x Russia	0.0456	-0.0578	-0.801	-0.119	0.0944	0.903
	(0.241)	(0.0486)	(0.723)	(0.271)	(0.0970)	(0.914)
Dual-use and military technology x Russia	0.253***	0.0197***	0.429***	0.368***	0.0222**	0.408***
	(0.0381)	(0.00732)	(0.0894)	(0.0712)	(0.00984)	(0.105)
Luxury goods x CCA3	0.227***	0.0187***	0.384***	0.274***	-0.0376***	-0.198**
	(0.0494)	(0.00630)	(0.0725)	(0.0597)	(0.00790)	(0.0779)
Industrial/transport capacity x CCA3	-0.0339	-0.00391	-0.144*	0.151*	0.0191**	0.156*
	(0.0669)	(0.00689)	(0.0769)	(0.0894)	(0.00896)	(0.0920)
Oil and gas x CCA3	-0.0589	-0.0372	-0.493	0.0656	0.0668**	0.646**
	(0.256)	(0.0274)	(0.342)	(0.343)	(0.0269)	(0.300)
Dual-use and military technology x CCA3	0.0909**	0.0246***	0.260***	0.147**	-0.00803	-0.0567
	(0.0394)	(0.00529)	(0.0643)	(0.0589)	(0.00668)	(0.0665)
	4 404 000	2 222 75 :	2 222 76 :	600 407	4 700 060	4 700 060
Observations	1,121,393	2,239,704	2,239,704	698,425	1,733,869	1,733,869
R-squared	0.894	0.704	0.834	0.881	0.687	0.795

Standard errors are clustered at the HS6 level. *, **, *** denote statistical significance at the 10%, 5% and 1% levels. Importer economies comprise Arm, Aze, Geo, Kaz, Kyr., Mongolia, Rus, Turkiye 28 and the rest of the world (aggregated). Sanctioned refers to HS6 product lines where EU sanctions apply at least partially. Sanction groupings are exhaustive and mutually exclusive. All regressions

Unit value analysis: Did sanctions differentially affect prices as reported by *exporters*?

Unit values are computed as *primaryvalue* divided by *quantity* (in HS6-specific units)

Log regression of a unit value, triple-difference interactions: Importer type (Rus / CCA3 / Georgia) * Product type (Sanctioned / Similar)

- Sanctioned / similar becomes 1 when sanctions are in effects
- Effects for sanctioned goods over and above broad-based decline / pickup in trade

Note exporter price is not the same as price paid by consumers at the end of a lengthened supply chain

Account separately for luxury goods where sanctions depend on unit values

$$Log(Unitvalue)_{tpi} = \beta_1 Sanct_{p,t} x Rus_i + \beta_2 Sanct_{p,t} x CCA3_i + \beta_3 Sanct_{p,t} x Geo_i + \alpha_{it} + \alpha_{pt} + \alpha_{pi} + \epsilon_{tpi}$$

Exporters' unit value are 10% up in trade with Russia for part-sanctioned goods; but down 20% for luxury goods; up 6% for luxury sanctioned to CCA3

(3) Sanction type
type
7
-0.208***
(0.0306)
0.166***
(0.0443)
-0.0933
(0.149)
0.0369
(0.0296)
0.0526**
(0.0252)
-0.0318
(0.0331)
0.0536
(0.159)
-0.00865
(0.0246)
, -,
1,186,114
0.917
YES
YES
YES

Conclusions

- Evidence suggestive of some sanctioned goods finding their way to the Russian market
- Overall, the replacement rate is low, though it may be high in particular products
- Trade diversion: increased exports from China
- In the case of exports sanctions, incentives are not aligned: free rider problem

The results are robust to using HS6-specific time-invariant sanctioned dummy (for instance, as of December 2022)

	(1)	(2)	(3)	(4)	(5)	(6)
	EU	EÚ	EÚ	ÜŚ	ÜŚ	US
		non-zero			non-zero	
VARIABLES	log	trade	hyperbolic	log	trade	hyperbolic
Post x Sanction x Russia	-0.856***	-0.148***	-2.432***	-0.912***	-0.0927***	-1.350***
	(0.0423)	(0.00744)	(0.0848)	(0.115)	(0.00995)	(0.123)
Post x Sanction x CCA3	0.300***	0.0227***	0.501***	0.0877	0.0133**	0.179**
	(0.0342)	(0.00430)	(0.0456)	(0.0703)	(0.00633)	(0.0708)
Post x Sanction x Georgia	-0.00935	0.00111	0.0373	0.0311	-0.00805	-0.0593
	(0.0303)	(0.00479)	(0.0458)	(0.108)	(0.00695)	(0.0783)
Observations	1,640,415	2,798,784	2,798,784	346,039	1,355,256	1,355,256
R-squared	0.908	0.730	0.864	0.955	0.774	0.872
Month x Partner FE	YES	YES	YES	YES	YES	YES
Month x HS6 FE	YES	YES	YES	YES	YES	YES
HS6 x Partner FE	YES	YES	YES	YES	YES	YES

Standard errors clustered on HS6 in parentheses

^{***} p<0.01, ** p<0.05, * p<0.1

Some evidence of increases in EU/UK exports of sanctioned goods to UAE and Vietnam relative to other goods

	(1)	(2)	(3)	(4)	(5)	(6)	(7)	(8)	(9)	(10)	(11)	(12)
	EU	EU	EU	US	US	US	China	China	China	Turkey	Turkey	Turkey
		non-zero			non-zero			non-zero			non-zero	
VARIABLES	log	trade	hyperbolic	log	trade	hyperbolic	log	trade	hyperbolic	log	trade	hyperbolic
Sanctioned x Russia	-0.804***	-0.140***	-2.287***	-0.611***	-0.0805***	-1.159***	0.161***	0.0286***	0.420***	0.0877	0.00328	0.191***
	(0.0404)	(0.00721)	(0.0831)	(0.0878)	(0.00916)	(0.113)	(0.0326)	(0.00585)	(0.0689)	(0.0571)	(0.00296)	(0.0717)
Sanctioned x CCA3	0.265***	0.0224***	0.471***	0.0962*	0.0119**	0.148**	0.137***	0.0202***	0.250***	0.216***	0.00230	0.300***
	(0.0325)	(0.00411)	(0.0439)	(0.0578)	(0.00573)	(0.0640)	(0.0334)	(0.00432)	(0.0518)	(0.0471)	(0.00283)	(0.0644)
Sanctioned x Georgia	-0.00476	0.00364	0.0614	-0.00629	-0.00420	-0.0322	0.0723*	0.0183***	0.207***	0.00256	0.00285	0.109*
	(0.0288)	(0.00461)	(0.0444)	(0.0948)	(0.00630)	(0.0706)	(0.0422)	(0.00568)	(0.0635)	(0.0404)	(0.00300)	(0.0599)
Sanctioned x UAE/Vietnam	0.0904***	0.00644*	0.101***	0.0648***	0.00365	0.0494				0.193***	0.00173	0.261***
	(0.0209)	(0.00330)	(0.0362)	(0.0236)	(0.00407)	(0.0477)				(0.0463)	(0.00293)	(0.0638)
Observations	2,112,542	3,514,824	3,514,824	620,927	1,982,736	1,982,736	1,121,393	2,239,704	2,239,704	829,457	849,211	849,211
R-squared	0.888	0.711	0.843	0.937	0.730	0.831	0.894	0.704	0.834	0.863	0.771	0.832
Month x Partner FE	YES	YES	YES	YES	YES	YES	YES	YES	YES	YES	YES	YES
Month x HS6 FE	YES	YES	YES	YES	YES	YES	YES	YES	YES	YES	YES	YES
HS6 x Partner FE	YES	YES	YES	YES	YES	YES	YES	YES	YES	YES	YES	YES

^{***} p<0.01, ** p<0.05, * p<0.1

EU/UK exports: 86% greater drop in exports of sanctioned goods to Russia

	(1)	(2)	(3)	(4)	(5)	(6)
	EU	EU	EU	US	US	US
		non-zero			non-zero	
VARIABLES	log	trade	hyperbolic	log	trade	hyperbolic
Post x Sanctioned x Russia	-0.856***	-0.149***	-2.437***	-0.907***	-0.0923***	-1.340***
	(0.0423)	(0.00745)	(0.0847)	(0.113)	(0.00986)	(0.121)
Post x Sanctioned x CCA3	0.296***	0.0231***	0.503***	0.0848	0.0146**	0.176**
	(0.0340)	(0.00431)	(0.0456)	(0.0666)	(0.00613)	(0.0683)
Post x Sanctioned x Georgia	-0.00874	0.00142	0.0373	0.0438	-0.00354	-0.0240
	(0.0302)	(0.00478)	(0.0457)	(0.107)	(0.00674)	(0.0754)
Post x Sanctioned x UAE/Vietnam	0.0752***	0.00363	0.0559	0.0484**	0.00418	0.0458
	(0.0218)	(0.00340)	(0.0374)	(0.0243)	(0.00421)	(0.0493)
Observations	2,112,542	3,514,824	3,514,824	620,927	1,982,736	1,982,736
R-squared	0.888	0.711	0.843	0.937	0.730	0.831
Month x Partner FE	YES	YES	YES	YES	YES	YES
Month x HS6 FE	YES	YES	YES	YES	YES	YES
HS6 x Partner FE	YES	YES	YES	YES	YES	YES

^{***} p<0.01, ** p<0.05, * p<0.1

EU/UK exports: 30% increase in exports of sanctioned goods to CCA3

	(1)	(2)	(3)	(4)	(5)	(6)
	EU	EU	EU	US	US	US
		non-zero			non-zero	
VARIABLES	log	trade	hyperbolic	log	trade	hyperbolic
Post x Sanctioned x Russia	-0.856***	-0.149***	-2.437***	-0.907***	-0.0923***	-1.340***
	(0.0423)	(0.00745)	(0.0847)	(0.113)	(0.00986)	(0.121)
Post x Sanctioned x CCA3	0.296***	0.0231***	0.503***	0.0848	0.0146**	0.176**
	(0.0340)	(0.00431)	(0.0456)	(0.0666)	(0.00613)	(0.0683)
Post x Sanctioned x Georgia	-0.00874	0.00142	0.0373	0.0438	-0.00354	-0.0240
	(0.0302)	(0.00478)	(0.0457)	(0.107)	(0.00674)	(0.0754)
Post x Sanctioned x UAE/Vietnam	0.0752***	0.00363	0.0559	0.0484**	0.00418	0.0458
	(0.0218)	(0.00340)	(0.0374)	(0.0243)	(0.00421)	(0.0493)
Observations	2,112,542	3,514,824	3,514,824	620,927	1,982,736	1,982,736
R-squared	0.888	0.711	0.843	0.937	0.730	0.831
Month x Partner FE	YES	YES	YES	YES	YES	YES
Month x HS6 FE	YES	YES	YES	YES	YES	YES
HS6 x Partner FE	YES	YES	YES	YES	YES	YES

^{***} p<0.01, ** p<0.05, * p<0.1

EU/UK exports: 10% increase in exports of similar goods to CCA3

	(1)	(2)	(3)	(4)	(5)	(6)
	EU	EU	EU	US	US	US
	EO	non-zero	EU	03	non-zero	03
VARIABLES	log	trade	hyperbolic	log	trade	hyperboli
Post x Sanctioned x Russia	-0.908***	-0.160***	-2.596***	-0.796***	-0.112***	-1.542**
	(0.0482)	(0.00813)	(0.0927)	(0.160)	(0.0113)	(0.140)
Post x Similar x Russia	-0.117**	-0.0258***	-0.367***	0.216	-0.0408***	-0.417**
	(0.0507)	(0.00844)	(0.0907)	(0.172)	(0.0136)	(0.163)
Post x Sanctioned x CCA3	0.340***	0.0336***	0.623***	0.0362	0.0179**	0.198**
	(0.0384)	(0.00506)	(0.0527)	(0.0985)	(0.00737)	(0.0827)
Post x Similar x CCA3	0.0970**	0.0241***	0.273***	-0.0928	0.00724	0.0495
	(0.0473)	(0.00592)	(0.0597)	(0.111)	(0.00883)	(0.0962)
Post x Sanctioned x Georgia	-0.0520	-0.00117	0.00283	-0.114	-0.0115	-0.122
	(0.0350)	(0.00550)	(0.0515)	(0.116)	(0.00800)	(0.0900
Post x Similar x Georgia	-0.106**	-0.00642	-0.0849	-0.383**	-0.0170*	-0.211*
	(0.0453)	(0.00693)	(0.0661)	(0.163)	(0.00989)	(0.109)
Post x Sanctioned x UAE/Vietnam	0.0572**	0.00429	0.0552	0.0619**	0.00584	0.0654
	(0.0253)	(0.00403)	(0.0434)	(0.0287)	(0.00490)	(0.0578
Post x Similar x UAE/Vietnam	-0.0417	0.00167	-0.00109	0.0294	0.00392	0.0466
	(0.0323)	(0.00483)	(0.0518)	(0.0351)	(0.00591)	(0.0687
Observations	2,112,542	3,514,824	3,514,824	620,927	1,982,736	1,982,73
R-squared	0.888	0.711	0.843	0.937	0.730	0.831
Month x Partner FE	YES	YES	YES	YES	YES	YES
Month x HS6 FE	YES	YES	YES	YES	YES	YES
HS6 x Partner FE	YES	YES	YES	YES	YES	YES

Standard errors clustered on HS6 in parentheses

^{***} p<0.01, ** p<0.05, * p<0.1

Exit of Western exporters created opportunities for China and Turkiye

	(7)	(8)	(9)	(10)	(11)	(12)
	China	China	China	Turkey	Turkey	Turkey
		non-zero			non-zero	
VARIABLES	log	trade	hyperbolic	log	trade	hyperbolic
Post x Sanctioned x Russia	0.174***	0.0290***	0.412***	0.168***	0.00408	0.283***
	(0.0339)	(0.00607)	(0.0712)	(0.0574)	(0.00292)	(0.0715)
Post x Sanctioned x CCA3	0.123***	0.0175***	0.187***	0.277***	0.00312	0.372***
	(0.0350)	(0.00449)	(0.0533)	(0.0478)	(0.00277)	(0.0643)
Post x Sanctioned x Georgia	0.0879**	0.0216***	0.222***	0.0608	0.00510*	0.197***
	(0.0434)	(0.00591)	(0.0653)	(0.0403)	(0.00290)	(0.0585)
Post x Sanctioned x UAE/Vietnam				0.196***	0.00412	0.305***
				(0.0469)	(0.00285)	(0.0629)
Observations	1,121,393	2,239,704	2,239,704	829,457	849,211	849,211
R-squared	0.894	0.704	0.834	0.863	0.771	0.832
Month x Partner FE	YES	YES	YES	YES	YES	YES
Month x HS6 FE	YES	YES	YES	YES	YES	YES
HS6 x Partner FE	YES	YES	YES	YES	YES	YES