Distrust or Speculation? The Socioeconomic Drivers of Cryptocurrency Investments

Raphael Auer ¹ David Tercero-Lucas ²

¹Bank for International Settlements

²Universitat Autònoma de Barcelona

10th Economics of Payments Conference, October 20th-22th.

The views expressed in this paper are those of the authors and do not necessarily reflect those of the Bank for International Settlements.





Introduction

Data and methodology Main results Trends and outlook Concluding remarks References Motivation This paper Contribution Relevance

Introduction

- A popular narrative of Bitcoin and other cryptocurrencies is that they are uncensorable digital assets in fixed supply, and an alternative to fiat money and commercial banking.
 - But, in reality, ample limitations (Auer, 2019).
 - And centralised (mining, exchanges, custody).



2/36

◆□▶ ◆舂▶ ◆注▶ ◆注▶ 「注」

Motivation This paper Contribution Relevance

Narrative

This popular narrative started with Nakamoto (2008, p.1):

"What is needed is an electronic payment system based on cryptographic proof instead of trust, allowing any two willing parties to transact directly with each other without the need for a trusted third party"

Vitalik Buterin, the founder of Ethereum, considered "non-discrimination and non-censorship" one of the key principles behind the design of Ethereum and its token.

This narrative is also evidenced by a series of events like the Reddit revolt (GameStop case and Elon Musk).

< ロ > < 同 > < 回 > < 回 > < □ > <

3

Motivation This paper Contribution Relevance

This paper I

- Investigates the hypothesis that cryptocurrencies are sought out of distrust in fiat currencies or regulated finance.
- Analyses the socioeconomic drivers of knowledge about and investment into cryptocurrencies.
 - Examines also ownership conditional on knowledge, and "hodling" over time.
- Data. From the Survey of Consumer Payment Choice (SCPC), provided by the Federal Reserve Bank of Atlanta.
- Empirical strategy: Linear Probability Model and Negative Binomial Model.

Introduction

Data and methodology Main results Trends and outlook Concluding remarks References

Motivation This paper Relevance

This paper II

Main results:

- Cryptocurrency investors show no differences in their level of security concerns with either cash or commercial banking services.
- Cypto investors tend to be: Educated, young and male.
- Digital financial experience matters.
- By type of crypto:
 - XRP and ETH most educated, LTC least (BTC middle).
- Knowledge of crypto is high, but holding prevails.
 - An ownership gender gap has opened in the last years.
 - Age gap between owners and non-owners has remain constant. (日) (同) (日) (日)

3

Introduction

Data and methodology Main results Trends and outlook Concluding remarks References Motivation This paper Contribution Relevance

Contribution

This paper contributes to:

- The literature analysing the profile and behaviour of crypto users (Bohr and Bashir, 2014; Henry et al., 2018; Stix, 2019; Fujiki, 2020).
- The research that studies the sociology of financial markets (Pixley, 2004; Knorr Cetina and Preda, 2005, 2012).
 - Importance of lack of trust in stock market participation (Guiso et al., 2008; Balloch et al., 2015)
- The financial gender gap literature (Jianakoplos and Bernasek, 1998; Borghans et al., 2009; Arano et al., 2010; Chen et al., 2021).

・ロト ・ 何 ト ・ ヨ ト ・ ヨ ト ・ ヨ ・

Motivation This paper Contribution **Relevance**

Relevant for:

- Onsumer protection: does the Industry or specific coins pray on the poor and uneducated?
- 2 Regulation. Is more action needed?
- Gauging the potential of crypto markets and how large this asset class could eventually become.
- What are the trends, and what do they imply for future demand?
- Solution CBDC design and adopters? Which will be the CBDC users?

Data Methodolo

Outline

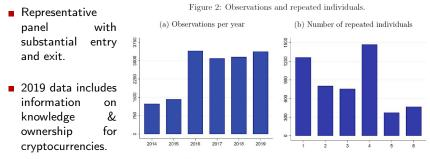


- 2 Data and methodology
- 3 Main results
- Trends and outlook
- 6 Concluding remarks

(ロ) (部) (E) (E) (E)

Data Methodology

U.S. Survey of Consumer Payment Choice (SCPC), provided by RFB Atlanta:



Source: 2014-19 SCPC.

< ロ > < 同 > < 回 > < 回 > < 回 > < 回 > < 回 > < 回 > < 回 > < 回 > < 回 > < 回 > < 回 > < 回 > < 回 > < 回 > < 回 > < 回 > < 回 > < 回 > < 回 > < 回 > < 回 > < 回 > < 回 > < 回 > < 回 > < 回 > < 回 > < 回 > < 回 > < 回 > < 回 > < 回 > < 回 > < 回 > < 回 > < 回 > < 回 > < 回 > < 回 > < 回 > < 回 > < 回 > < 回 > < 回 > < 回 > < 回 > < 回 > < 回 > < 回 > < 回 > < 回 > < 回 > < 回 > < 回 > < 回 > < 回 > < 回 > < 回 > < 回 > < 回 > < 回 > < 回 > < 回 > < 回 > < 回 > < 回 > < 回 > < 回 > < 回 > < 回 > < 回 > < 回 > < 回 > < 回 > < 回 > < 回 > < 回 > < 回 > < 回 > < 回 > < 回 > < 回 > < 回 > < 回 > < 回 > < 回 > < 回 > < 回 > < 回 > < 回 > < 回 > < 回 > < 回 > < 回 > < 回 > < 回 > < 回 > < 回 > < 回 > < 回 > < 回 > < 回 > < 回 > < 回 > < 回 > < 回 > < 回 > < 回 > < 回 > < 回 > < 回 > < 回 > < 回 > < 回 > < 回 > < 回 > < 回 > < 回 > < 回 > < 回 > < 回 > < 回 > < 回 > < 回 > < 回 > < 回 > < 回 > < 回 > < 回 > < 回 > < 回 > < 回 > < 回 > < 回 > < 回 > < 回 > < 回 > < 回 > < 回 > < 回 > < 回 > < 回 > < 回 > < 回 > < 回 > < 回 > < 回 > < 回 > < 回 > < 回 > < 回 > < 回 > < 回 > < 回 > < 回 > < 回 > < 回 > < 回 > < 回 > < 回 > < 回 > < 回 > < 回 > < 回 > < 回 > < 回 > < 回 > < 回 > < 回 > < 回 > < 回 > < 回 > < 回 > < 回 > < 回 > < 回 > < 回 > < 回 > < 回 > < 回 > < 回 > < 回 > < 回 > < 回 > < 回 > < 回 > < 回 > < 回 > < 回 > < 回 > < 回 > < 回 > < □ > < □ > < □ > < □ > < □ > < □ > < □ > < □ > < □ > < □ > < □ > < □ > < □ > < □ > < □ > < □ > < □ > < □ > < □ > < □ > < □ > < □ > < □ > < □ > < □ > < □ > < □ > < □ > < □ > < □ > < □ > < □ > < □ > < □ > < □ > < □ > < □ > < □ > < □ > < □ > < □ > < □ > < □ > < □ > < □ > < □ > < □ > < □ > < □ > < □ > < □ > < □ > < □ > < □ > < □ > < □ > < □ > < □ > < □ > < □ > < □ > < □ > < □ > < □ > < □ > < □ > < □ > < □ > < □ > < □ > < □ > < □ > < □ > < □ > < □ > < □ > < □ > < □ > < □ > < □ > < □ > < □ > < □ > < □ > < □ > < □ > < □ > < □ > < □ > < □ > < □ > < □ > < □ > < □ > < □ > < □ > < □ > < □ > < □ > < □ > < □ > < □ > < □ > < □ > < □ > < □ > < □ > < □ > < □ > < □ > < □ > < □ > < □ > < □ > < □ > < □ > < □ > < □ > < □ > < □ > < □ > < □ > < □ > < □ > < □ > < □ > < □ > < □ > < □ > < □ > < □ > < □ > < □ > < □ > < □ > < □ > < □ > < □ > < □ > < □ > < □ > < □ > < □ > < □ > < □ > < □ > < □ >

э

Data Methodology

- Main variables:
 - Owner. (Know.) -> they capture whether an individual owns (knows) at least one of the following cryptocurrencies: BTC, XRP, LTC, ETH, BCH, Stellae, EOS and others.
 - OwnerN. (KnowN.) -> they capture the number of different crypto that a person owns (knows).
- Security and convenience indicators: security and convenience of cash, bank account number payments and online banking payments.
- Socio-economic indicators: Income level, education, gender, marital status, age (or being retired) and race.
- Digitalisation indicators: Usage of debit card, usage of mobile app for payments and usage of PayPal.

<ロト < 母 > < 臣 > < 臣 > 三 の へ つ 10/36

Data Methodology

Empirical strategy I

• Linear Probability Model (LPM):

$$Y_{i,t} = \beta_0 + \beta_1 D_{i,t} + \beta_2 S_{i,t} + \beta_3 X_{i,t} + \epsilon_{i,t}$$
(1)

- Y_{i,t}: takes the value 1 if individual i, owns (recognises) at least one cryptocurrency in the year t, and 0 otherwise.
- $D_{i,t}$: vector of digitalisation variables.
- ► *S_{i,t}*: vector of security and convenience variables.
- X_{i,t}: vector of socioeconomic variables (gender, age, level of education, income, race and marital status).

<ロト < 母 > < 臣 > < 臣 > 三 の へ で 11/36

Data Methodology

Empirical strategy II

• Negative Binomial Model (NBM).

Conditional mean:

$$E(Y_{i,t}|W_{i,t}) = \exp(\beta_0 + \beta_1 D_{i,t} + \beta_2 S_{i,t} + \beta_3 X_{i,t}) = \exp(W_i'\beta)$$
(2)

Conditional variance:

$$V(Y_{i,t}|W_{i,t}) = \exp(W_i'\beta) * (1 + \alpha \cdot \exp(W_i'\beta))$$
(3)

where α is the overdispersion parameter.

Outline

Introduction

- 2 Data and methodology
- 3 Main results
- Irends and outlook
- 6 Concluding remarks

Auer, R. and Tercero-Lucas, D. (2021) The Socioeconomic Drivers of U.S. Crypto. Investments

イロト イポト イヨト イヨト 三日

13/36

Initial Results (LPM)

Robustness checks

Initial Results (LPM) Joint regressions (LPM) Conditional results Negative binomial model results Robustness checks Differences across cryptocurrencies

Main results

- Initial results (LPM).
- Negative binomial model results.
- Robustness checks.
- Differences across cryptocurrencies.

イロト イポト イヨト イヨト 三日

Initial Results (LPM) Joint regressions (LPM) Conditional results Negative binomial model results Robustness checks Differences across cryptocurrencies

Payment behaviour, crypto. ownership and knowledge

	Debit	Mobile	PayPal	Cash		Trad. E	Bank.	Online	Bank.
				Conv.	Sec.	Conv.	Sec.	Conv.	Sec.
	(1)	(2)	(3)	(4)	(5)	(6)	(7)	(8)	(9)
Owner.	0.019***	0.035***	0.019**	-0.007*	-0.001	-0.008***	-0.002	-0.001	-0.001
	(0.005)	(0.011)	(0.009)	(0.004)	(0.003)	(0.003)	(0.004)	(0.004)	(0.004)
R ²	0.003	0.015	0.005	0.004	0.000	0.006	0.000	0.000	0.000
Know.	0.158***	0.171***	0.171***	-0.007	-0.035***	-0.042***	-0.010	0.035***	0.024**
	(0.033)	(0.023)	(0.022)	(0.010)	(0.007)	(0.009)	(0.009)	(0.011)	(0.010)
R 2	0.017	0.030	0.034	0.000	0.014	0.012	0.001	0.007	0.004
Weights	Yes	Yes	Yes	Yes	Yes	Yes	Yes	Yes	Yes
Obs.	3,235	3,235	3,235	3,235	3,235	3,235	3,235	3,235	3,235

Notes: ***, ** and * indicate 1%, 5% and 10% significance levels respectively. In parentheses are presented robust standard errors clustered by individual. Constant included but not reported. Owner. (know.) captures whether an individual owns (knows or recognises) at least one cryptocurrency. Debit stands for having a debit card; Mobile: Using of mobile app for payments. Trad. Bank.: bank account number payments; Online Bank.: online banking bill payments. Conv. and Sec. stand for convenience and security respectively.

・ロト ・御 と ・ ヨ と ・ ヨ ・

Initial Results (LPM) Joint regressions (LPM) Conditional results Negative binomial model results Robustness checks Differences across cryptocurrencies

Sociodemographics and crypto. ownership and knowledge

	Education (1)	Income (2)	Age (3)	Retired (4)	Married (5)	Male (6)	White (7)
Owner.	0.009***	0.002**	-0.001***	-0.020***	0.017***	0.023***	0.002
Owner.	(0.003)	(0.001)	(0.000)	(0.005)	(0.007)	(0.008)	(0.002)
R ²	0.007	0.004	0.010	0.004	0.004	0.008	0.000
Know.	0.110*** (0.010)	0.031*** (0.003)	-0.001 (0.001)	0.007 (0.027)	0.056** (0.025)	0.114*** (0.023)	0.086** (0.029)
R ²	0.086	0.080	0.001	0.000	0.003	0.016	0.007
Weights	Yes	Yes	Yes	Yes	Yes	Yes	Yes
Obs.	3,235	3.235	3.235	3.235	3.235	3,235	3.235

Notes: ***, ** and * indicate 1%, 5% and 10% significance levels respectively. In parentheses are presented robust standard errors clustered by individual. Constant included but not reported. Owner. (know.) captures whether an individual owns (knows or recognises) at least one cryptocurrency.

・ロト ・ 同ト ・ ヨト ・ ヨト - ヨ

Initial Results (LPM) Joint regressions (LPM) Conditional results Negative binomial model results Robustness checks Differences across cryptocurrencies

Ownership – payment behavior and sociodemographics I

	(1)	(2)	(3)	(4)	(5)	(6)	(7)	(8)
Di	gitalisa	tion vari	ables					
Debit			0.009***	0.009**			0.010^{**}	0.009**
card			(0.003)	(0.004)			(0.004)	(0.004)
Mobile			0.029***	0.026**			0.027***	0.024**
app			(0.010)	(0.010)			(0.010)	(0.010)
PayPal			0.007	0.009			0.007	0.008
			(0.008)	(0.008)			(0.008)	(0.008)
Conve	nience	variables	3					
Cash					-0.006	-0.006	-0.005	-0.005
					(0.004)	(0.004)	(0.004)	(0.004)
Trad.					-0.007**	-0.006*	-0.006*	-0.006*
Bankin	g				(0.004)	(0.004)	(0.004)	(0.004)
Online					0.002	0.002	0.000	0.001
Bankin	g				(0.004)	(0.004)	(0.004)	(0.004)
Sec	urity va	riables						
Cash					-0.000	0.000	0.000	0.000
					(0.003)	(0.003)	(0.003)	(0.003)
Trad.					0.001	0.000	0.001	0.001
banking	5				(0.005)	(0.005)	(0.005)	(0.005)
Online					-0.002	-0.000	-0.002	-0.001
Bankin	g				(0.005)	(0.005)	(0.005)	(0.005)

Auer, R. and Tercero-Lucas, D. (2021) The Socioeconomic Drivers of U.S. Crypto. Investments

イロト イポト イヨト イヨト 三日

Initial Results (LPM) Joint regressions (LPM) Conditional results Negative binomial model results Robustness checks Differences across cryptocurrencies

Ownership – payment behavior and sociodemographics II

Socio	demogra	phic vari	ables					
Educ.	0.009***		0.006*		0.008**		0.005^{*}	
	(0.004)		(0.003)		(0.004)		(0.003)	
Income		0.002^{*}		0.000		0.001		0.001
		(0.001)		(0.001)		(0.001)		(0.001)
Age		-0.001***	Ę.	-0.001***		-0.001***		-0.001**
		(0.000)		(0.000)		(0.000)		(0.000)
Married	0.014**	0.011	0.013**	0.012*	0.013**	0.010	0.012**	0.011*
	(0.006)	(0.007)	(0.006)	(0.007)	(0.006)	(0.007)	(0.006)	(0.007)
Male	0.022***	0.020***	0.022***	0.021***	0.022***	0.020***	0.022***	0.021***
	(0.008)	(0.007)	(0.008)	(0.007)	(0.008)	(0.007)	(0.008)	(0.007)
White	-0.000	-0.002	-0.001	-0.001	-0.001	-0.002	-0.001	-0.002
	(0.009)	(0.009)	(0.009)	(0.009)	(0.009)	(0.009)	(0.009)	(0.009)
Weights	Yes	Yes	Yes	Yes	Yes	Yes	Yes	Yes
R^2	0.018	0.022	0.031	0.032	0.025	0.028	0.036	0.037
Obs.	3,235	3,235	3,235	3,235	3,235	3,235	3,235	3,235

Notes: ***, ** and * indicate 1%, 5% and 10% significance levels respectively. In parentheses are presented robust standard errors clustered by individual. Constant included but not reported. Trad. Banking: bank account number payments. Online Banking: online banking bill payments.

Auer, R. and Tercero-Lucas, D. (2021) The Socioeconomic Drivers of U.S. Crypto. Investments

Initial Results (LPM) Joint regressions (LPM) Conditional results Negative binomial model results Robustness checks Differences across cryptocurrencies

Ownership - payment behavior and sociodemographics III

- Security concerns have no impact on cryptocurrency investments also conditional on socio-demographics.
- Age + 1 year reduces the probability of owning a crypto by 0.1 percentage points.
 - Albert and Duffy (2012) show that age is associated with risk-aversion.
- Being a man increases probability by 2.2 percentage points.
 - Gender & risk-aversion (Jianakoplos and Bernasek, 1998; Arano et al., 2010).
 - Fintech Gender gap (Chen et al., 2021).
- Moving to a higher educational category (1-5) increases likelihood between 0.5 and 1 percentage points.
 - Consisting with Black et al. (2018).

シマペ 19/36

Initial Results (LPM) Joint regressions (LPM) Conditional results Negative binomial model results Robustness checks Differences across cryptocurrencies

Knowledge – payment behavior and sociodemographics I

	(1)	(2)	(3)	(4)	(5)	(6)	(7)	(8)
Dig	italisa	tion vari	ables					
Debit			0.079**	0.058^{*}			0.075**	0.056^{*}
card			(0.032)	(0.032)			(0.031)	(0.032)
Mobile			0.086***	0.095***			0.078***	0.087***
app			(0.023)	(0.025)			(0.023)	(0.024)
PayPal			0.085***	0.098***			0.074***	0.084***
51			(0.021)	(0.022)			(0.021)	(0.021)
Conver	nience	variables	5					
Cash					0.010	0.003	0.016*	0.008
					(0.009)	(0.009)	(0.009)	(0.009)
Trad.					-0.044***	-0.052***	-0.040***	-0.049***
banking					(0.009)	(0.009)	(0.009)	(0.009)
Online					0.040***	0.041***	0.032***	0.034***
Banking					(0.011)	(0.011)	(0.011)	(0.011)
Secu	rity va	riables						
Cash					-0.026***	-0.024***	-0.023***	-0.022***
					(0.007)	(0.007)	(0.007)	(0.007)
Trad.					-0.008	-0.015	-0.006	-0.011
banking					(0.010)	(0.010)	(0.010)	(0.010)
Online					0.017	0.019*	0.013	0.014
Banking					(0.011)	(0.011)	(0.011)	(0.011)

Auer, R. and Tercero-Lucas, D. (2021) The Socioeconomic Drivers of U.S. Crypto. Investments

イロト イポト イヨト イヨト

э

Initial Results (LPM) Joint regressions (LPM) Conditional results Negative binomial model results Robustness checks Differences across cryptocurrencies

Knowledge – payment behavior and sociodemographics II

Socio	demogra	phic vari	ables					
Educ.	0.111***		0.092***		0.101***		0.087***	
	(0.009)		(0.010)		(0.009)		(0.010)	
Income		0.031***		0.025***		0.028***		0.023***
		(0.003)		(0.003)		(0.003)		(0.003)
Age		-0.001		0.000		-0.000		0.001
		(0.001)		(0.001)		(0.001)		(0.001)
Married	0.022	-0.041	0.013	-0.036	0.016	-0.044*	0.009	-0.039*
	(0.024)	(0.025)	(0.023)	(0.024)	(0.023)	(0.024)	(0.023)	(0.023)
Male	0.117***	0.096***	0.121***	0.104***	0.118***	0.099***	0.120***	0.105***
	(0.022)	(0.022)	(0.022)	(0.022)	(0.022)	(0.022)	(0.021)	(0.022)
White	0.080***	0.038	0.074***	0.039	0.074***	0.034	0.068**	0.034
	(0.028)	(0.028)	(0.027)	(0.027)	(0.027)	(0.027)	(0.026)	(0.026)
Weights	Yes	Yes	Yes	Yes	Yes	Yes	Yes	Yes
R^2	0.111	0.094	0.136	0.120	0.136	0.124	0.156	0.143
Obs.	3,235	3,235	3,235	3,235	3,235	3,235	3,235	3,235

Notes: ***, ** and * indicate 1%, 5% and 10% significance levels respectively. In parentheses are presented robust standard errors clustered by individual. Constant included but not reported. Trad. Banking: bank account number payments. Online Banking: online banking bill payments.

Initial Results (LPM) Joint regressions (LPM) Conditional results Negative binomial model results Robustness checks Differences across cryptocurrencies

Conditional results - ownership based on knowing

We restrict the sample to those individuals that know at least one cryptocurrency. Results:

- Education and being white increase the likelihood of owning a private digital currency conditioned on knowing at least one cryptocurrency.
- Nonetheless, becoming one year older decreases, on average, the likelihood of owning a cryptocurrency by 0.1 percentage points.
- Results are in line with those presented in previous tables, -i.e. socio-demographics matter beyond knowledge acquisition.

シマペ 22/36

Initial Results (LPM) Joint regressions (LPM) Conditional results Negative binomial model results Robustness checks Differences across cryptocurrencies

NBM results

Main variable: Number of owned cryptocurrencies:

- Education and income non-significant.
- Age and gender play a role.
- Being married is significant.
- Digitalidation variables matter.

Main variable: Number of known cryptocurrencies:

- Education and income significant.
- Age and gender play a role.
- Being married is not significant.
- Digitalisation variables matter.

Initial Results (LPM) Joint regressions (LPM) Conditional results Negative binomial model results Robustness checks Differences across cryptocurrencies

Robustness checks

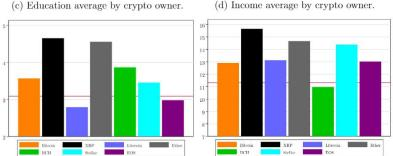
Results are also robust across a number of specifications:

- Dependent vars: "retirement" instead of "age"; interchange income and education, etc.
- Logit model -average marginal effects- in line with previous tables.
- Logit regression with rare events (Firth, 1993; Heinze and Schemper, 2002) \rightarrow Robust results.

・ロト ・四ト ・ヨト ・ヨト ・ヨー

Robustness checks Differences across cryptocurrencies

Differences across cryptocurrencies



(d) Income average by crypto owner.

<ロト <部 > < 注 > < 注 > … 注 … … 注 …

25/36

Auer, R. and Tercero-Lucas, D. (2021) The Socioeconomic Drivers of U.S. Crypto. Investments

Outline

Introduction

2 Data and methodology

3 Main results


- Trends and outlook
- 6 Concluding remarks

Attracting new investors Retaining existing investors Trends in the characteristics of crypto investors

Attracting new investors

Trends in the characteristics of crypto investors

Attracting new investors



Auer, R. and Tercero-Lucas, D. (2021) The Socioeconomic Drivers of U.S. Crypto. Investments

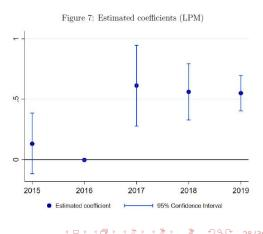
・ロト ・御ト ・ヨト ・ヨト

э

Attracting new investors Retaining existing investors

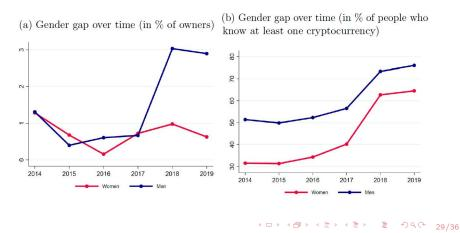
Retaining existing investors

- "Hodling" = If a person had owned crypto in the previous year, what is the likelihood that that person is an owner this vear?
 - Conditional on remaining in sample.



Attracting new investors Retaining existing investors Trends in the characteristics of crypto investors

Trends in the gender gap



Auer, R. and Tercero-Lucas, D. (2021) The Socioeconomic Drivers of U.S. Crypto. Investments

Outline

Introduction

- 2 Data and methodology
- 3 Main results
- Trends and outlook
- 6 Concluding remarks

Conclusion I

Findings:

- No support of the "censorship resistance" or "alternative to fiat" hypothesis.
 - Security concerns with cash, and confidence in online banking are associated with more knowledge about crypto, but no higher ownership.
- Rather, educated, young, digital natives are investing into crypto:
 - Both knowledge acquisition and investment decisions conditional on knowledge matter.

୬९୯ 31/36

Conclusion II

Trends/outlook for crypto:

- Holding, new interest, and more digital natives.
- But also limiting factors:
 - For example remains a "male" asset. Indeed while knowledge gap shrank, ownership gap grew.
 - Also, restricted to the young.

シマペ 32/36

THANK YOU FOR YOUR ATTENTION.

Email (for questions & suggestions): david.tercero@uab.cat





イロト 不得 トイヨト イヨト 二日

Auer, R. and Tercero-Lucas, D. (2021) The Socioeconomic Drivers of U.S. Crypto. Investments

References I

- Albert, S. M. and Duffy, J. (2012). Differences in Risk Aversion Between Young and Older Adults. *Neuroscience and Neuroeconomics*, 2012(1).
- Arano, K., Parker, C., and Terry, R. (2010). Gender-based Risk Aversion and Retirement Asset Allocation. *Economic Inquiry*, 48(1):147–155.
- Auer, R. (2019). Beyond the Doomsday Economics of 'Proof-of-work' in cryptocurrencies. *BIS Working Papers*, (765).
- Balloch, A., Nicolae, A., and Philip, D. (2015). Stock Market Literacy, Trust, and Participation. *Review of Finance*, 19(5):1925–1963.
- Black, S. E., Devereux, P. J., Lundborg, P., and Majlesi, K. (2018). Learning to Take Risks? The Effect of Education on Risk-taking in Financial Markets. *Review of Finance*, 22(3):951–975.
- Bohr, J. and Bashir, M. (2014). Who uses Bitcoin? An Exploration of the Bitcoin Community. Twelfth Annual International Conference on Privacy, Security and Trust, pages 94–101.

References II

- Borghans, L., Heckman, J. J., Golsteyn, B. H., and Meijers, H. (2009). Gender Differences in Risk Aversion and Ambiguity Aversion. *Journal of the European Economic Association*, 7(2-3):649–658.
- Chen, S., Doerr, S., Frost, J., Gambacorta, L., and Shin, H. S. (2021). The Fintech Gender Gap. *BIS Working Papers, forthcoming*.
- Fujiki, H. (2020). Who Adopts Crypto Assets in Japan? Evidence From the 2019 Financial Literacy Survey. Journal of the Japanese and International Economies, 58:101107.
- Guiso, L., Sapienza, P., and Zingales, L. (2008). Trusting the Stock Market. *Journal of Finance*, 63(6):2557–2600.
- Henry, C. S., Huynh, K. P., and Nicholls, G. (2018). Bitcoin Awareness and Usage in Canada. *Journal of Digital Banking*, 2(4):311–337.
- Jianakoplos, N. A. and Bernasek, A. (1998). Are Women More Risk Averse? *Economic Inquiry*, 36(4):620–630.

References III

- Knorr Cetina, K. and Preda, A. (2005). *The Sociology of Financial Markets*. Oxford University Press.
- Knorr Cetina, K. and Preda, A. (2012). *The Oxford Handbook of the Sociology of Finance*. Oxford University Press.
- Pixley, J. (2004). *Emotions in Finance: Distrust and Uncertainty in Global Markets.* Cambridge University Press.
- Stix, H. (2019). Ownership and Purchase Intention of Crypto-assets Survey Results. Oesterreichische Nationalbank Working Papers, (226):1–42.

イロト 不得 とくき とくき とうき